

# Integration of Single Use Systems in Formulation and Filling Process Step

SCC – 16.04.2018 Philippe Sturchler

### **Continuously Improving Bioprocesses**

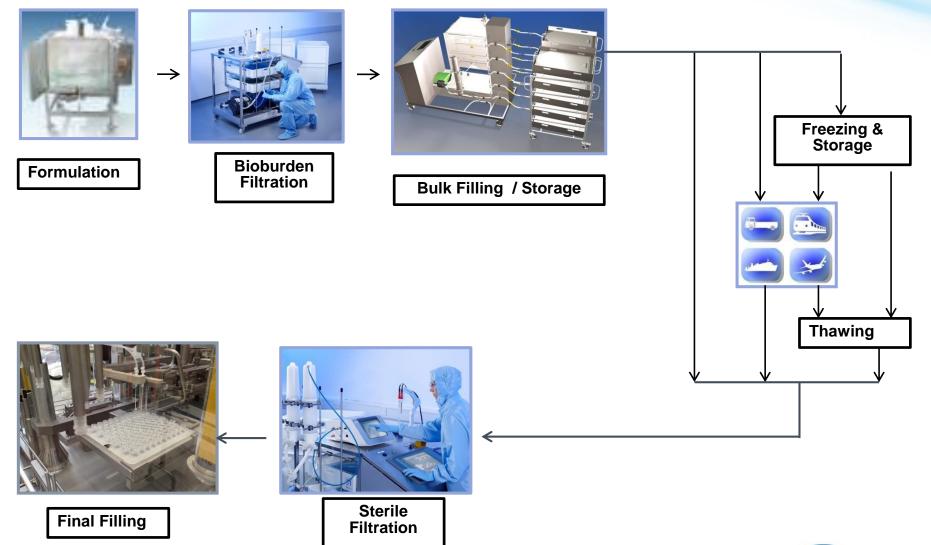
This presentation is the work product of Pall Corporation and no portion of this presentation may be copied, published, performed, or redistributed without the express written authority of a Pall corporate officer. © 2018 Pall Corporation.

### Agenda

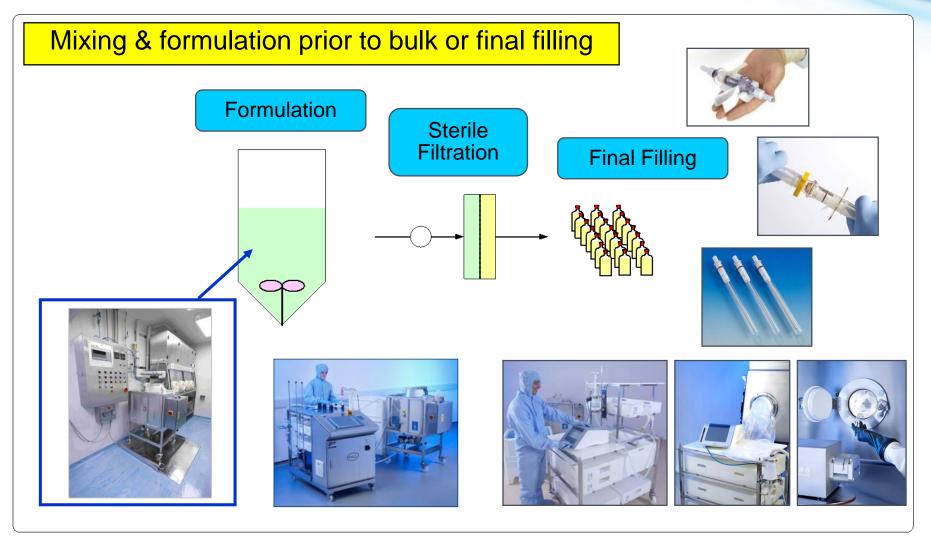
- Definition of Formulation and Filling area
- Implementing SU Systems in Cleanroom
- Quality by Design (QbD)
- Documentation/Control
- Summary



### **Definition of F&F Area**



### **Technical Solutions Formulation**





### **Implementing SU Systems in Cleanroom**

Packaging





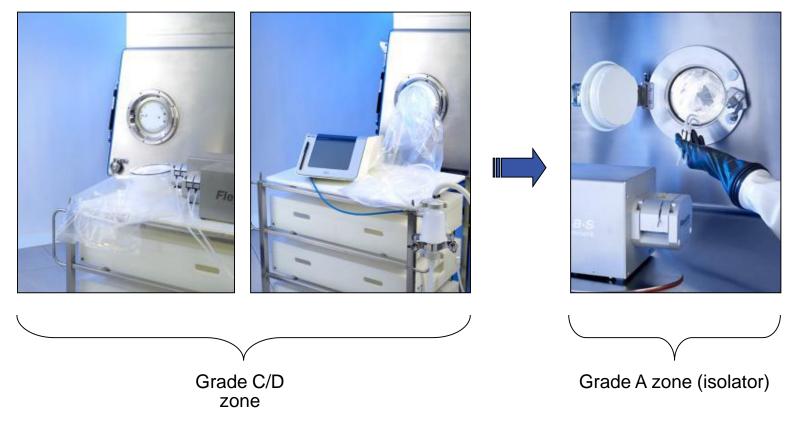
#### Cleaning



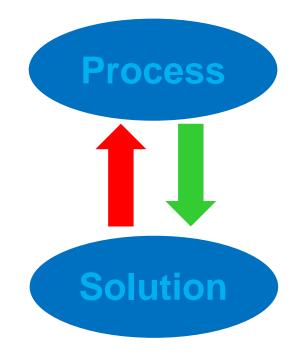


# **Implementing SU Systems in Cleanroom**

#### RTP Port







Adapt material/system to process (not the contrary!)

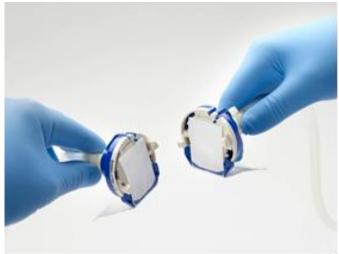


#### Sterile Connectors

Gendered VS Genderless



Kleenpak Sterile Connector



Presto Sterile Connector

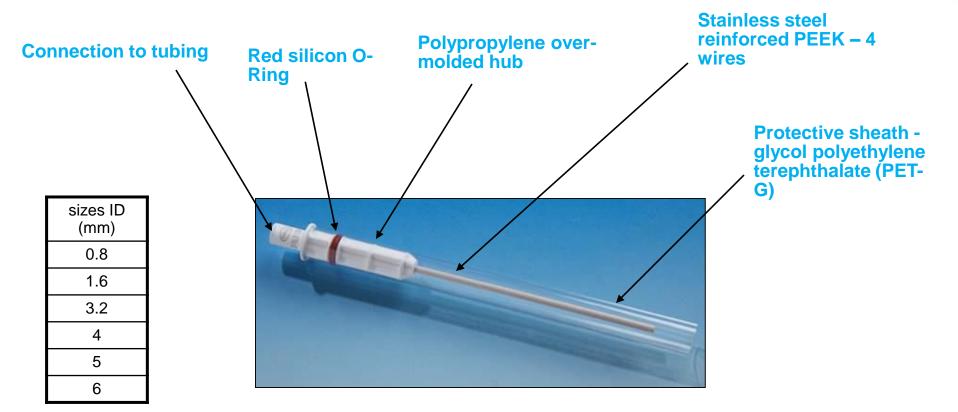


#### Tubings and Fittments

Tubing			Connectors
Platinum Cured Silicon	Braided PCS	C-Flex	'T's, 'Y's, elbows reducers etc
X			5th
Connectors			
Quick Connect	Steam-Thru	Sanitary Hose Barb	BarbLock™
No L		AT &	000




Needles



#### **PEEK = Poly Ether Ether Keton**




### **Documentation / Control**



Sterile Claim if needed



### **Documentation / Control**



#### Sterile Claim if needed



### **Documentation / Control**



Point of Use leak test – Flowstar LGR





Formulation and filling is a key area

- Must provide the high level of quality and validation required to facilitate SUS implementation
- -Fits very well with flexible business model of complex solutions, including multiple SU technologies





Key points for integration of SUS in Cleanrooms

- Quality by Design is essential
- Packaging
- Implementation and handling
- Documentation/Control



### **Discussion**

